101**0**0**0**001 **1**0010

DIGITAL BANKING USER GUIDE

Get ready for a new online and mobile banking experience!

AGSOUTH FARM CREDIT

May 2023

DIGITAL BANKING USER GUIDE

Welcome to AgSouth Farm Credit Digital Banking! Whether you're using a mobile phone, tablet or laptop, we strive to make your online banking experience easy and convenient. This guide offers instructions for:

- Registering page 1.
- Logging in page 5.
- Resetting your password page 6.
- Unlocking your password page 8.

Getting started

Digital Banking system requirements

AgSouth Farm Credit Digital Banking supports Microsoft Edge, Google Chrome, Mozilla Firefox and Safari. Our recommendation is that borrowers maintain the latest version of their preferred browser to ensure that the latest security patches are in place.

If you don't see the loans you're looking for after registering, please use the feature at the bottom of the Account Summary page: "Don't see your loan? Click here to add it." Follow the prompts on the screen to add your additional loans.

How do I register?

• Type www.agsouthfc.com into your browser and click **Digital Banking**, which is located at the top right-hand corner of the site.

AgSouth Farm Credit uses Okta for identity management. If you have previously used this service with us, you may already have a username and password.

• Click **Register** on the **Log in** page.

	Log in
Email	
Ente	r your email
Passwor	d
Ente	er your password
	Log In
Reset pa	ssword
Unlock a	ccount
Help	
	Don't have an account? Register

You must have the following information to register:

- Social Security number or taxpayer ID number.
- Account number or loan number.

TIP: Your loan number can be found at the top of your closing documents. Your account number can be found at the top of your billing statement.

- Enter your loan number or account number and the last four digits of your Social Security number or taxpayer ID number.
- Click Next.

Registratio	on
Verify loan Informa	ation
To sign up for a Digital Banking a loan number or account number fo document / billing statement	ound in your closing
Loan Number or Account Number	
123456789	i
Last 4 digits of SSN/TIN	
Next	
Already have an account	t? Log In



On the next screen, enter your first name, last name and email address and click Next.

• Set your security methods.

	Borrower@gmail.com	
	required security methods help pro count by ensuring only you have ac	
	Email Verify with a link or code sent to your email	Set up
.	Password Choose your password	Set up
	Phone Verify with your phone	Set up
	Security Question Choose a security question and answer that will be used for signing in	Set up
Back to	login	

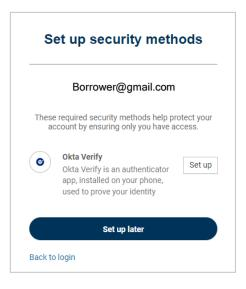
E	Borrower@gmail.com
Choose	a security question
🔿 Create n	ny own security question
Choose a sec	curity question
What is the	e food you least liked as a child?
Answer	
	Verify
Answer Back to secu	Verify

NOTE: You must set up of all required security methods:

- Email.
- Password.
- Cell phone number.
- Security question.

NOTE: When setting up your security question, you can either choose from a predefined list or create your own question.

• You can set up additional security with Okta Verify or skip this step and set up at a later time, if desired.



- If you do want this additional security measure, download the **Okta Verify** app from **Google Play** or the **App Store** to your mobile device.
- Open the app and follow the instructions to add your account.
- Tap Scan a QR Code.
- Scan the QR code.



• Follow the onscreen instructions to complete set up.

- After successfully verifying the last security method, the **Digital Banking Terms and Conditions** will appear.
- Click Accept.
- You should see your Accounts Summary.
- You'll also receive a confirmation email letting you know you've successfully registered.

How do I log in?

- Visit the www.agsouthfc.com website and click **Digital Banking**, which is located at the top righthand corner of the site.
- Enter your email address and password.
- Click Log In.

Log in		
Email		
Ente	er your email	
Passwor	d	
Ente	er your password	۲
	Log In	
Reset pa	ssword	
Unlock a	ccount	
Help		
	Don't have an account? Register	

• Select one of the security verification methods.

Security verification	Security verification		
brobinson@agfirst.co	om		
Borrower@gmai	il.com		
Email	Select		
Phone SMS +1 XXX-XX-1072	Select		
Okta push notification	Select		
Okta code	Select		
Back to login			

After successfully verifying, you should see your **Account Summary.**

How do I reset my password?

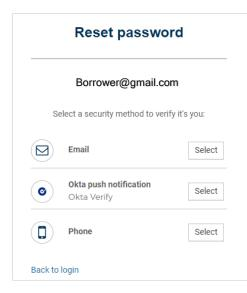
- Visit the www.agsouthfc.com website and click **Digital Banking**, which is located at the top righthand corner of the site.
- On the Log In page, select Reset password.

	Log in
Ema	il de la constant de
E	Enter your email
Pass	word
E	Enter your password 🛛 👁
	Log in
Rese	t password
Unlo	ck account
Help	
	Don't have an account? Register

- Enter your email address.
- Click Next.

Enter your login email	
Next	

• Select one of the security verification methods.



• The **Reset password** screen will appear after verification.

()	

Borrower@gmail.com	
Password requirements:	
 At least 10 characters 	
A lowercase letter	
An uppercase letter	
A number	
A symbolNo parts of your username	
 No parts of your username Does not include your first name 	
 Does not include your last name 	
 Your password cannot be any of your lab 	ast 4
passwords	
 At least 1 day(s) must have elapsed sind 	ce
you last changed your password	
New password	
	0
Re-enter password	
	0
Sign me out of all other devices	
Reset Password	
Reset Password	

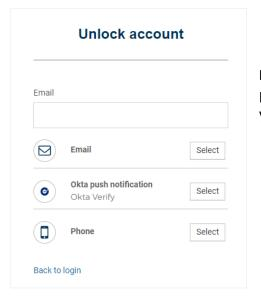
- Create your new password.
- Click Reset password.
- You'll receive a confirmation email letting you know you've successfully reset your password.

How do I unlock my account?

- Visit the www.agsouthfc.com website and click **Digital Banking**, which is located at the top righthand corner of the site.
- Click **Unlock account** on the **Log in** page.

	Log in
Em	ail
	Enter your email
Pas	sword
	Enter your password
	Log In
Res	et password
Unl	ock account
Hel	p
	Don't have an account? Register

- Enter your email address.
- Select a security verification method.



NOTE: Once security validation is complete, enter your password. You'll receive a confirmation email letting you know you've successfully reset your password.